







AFGRI comprises of multiple divisions & company codes across SA & rest of Africa

Over **3,000** vendor statements per month

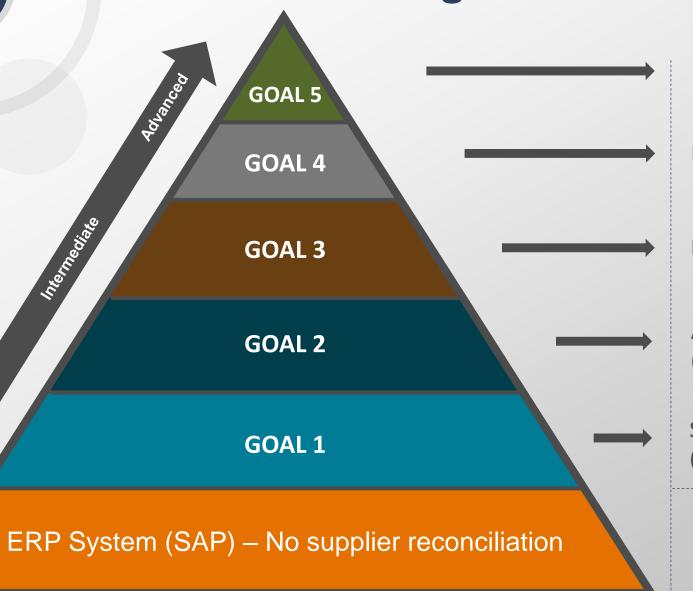
Processed by a **single** central **creditor department**







AFGRI vendor recon goals



Performance optimisation

Improve supplier relationships

Improve employee motivation and well being

Automation of reconciliation (Reduce error risk, attain time and cost savings)

Standardisation of reconciliations (Reduce error risk, attain time and cost savings)

In-depth views and insights to enable quick actions to impact business process

– all the way back through the procurement process





Problems with reconciling vendors outside of SAP

- Costly
- No system controls or audit trails
- Limited, cumbersome and inaccurate management reporting
- Risk of reduced cash flow, lost discounts, overpayments, delayed payments, supply disruption, etc.
- Employee disruption



BEST is a SAP certified add-on module

SAP creditors

BEST in SAP supplier recons

SAP Certified

Powerd by SAP NetWeaver



Reconciling vendors with BEST in SAP

Multiple Statement Formats

Electronic EDI/FTP/iDOCs



Paper



Website/ portal



Email

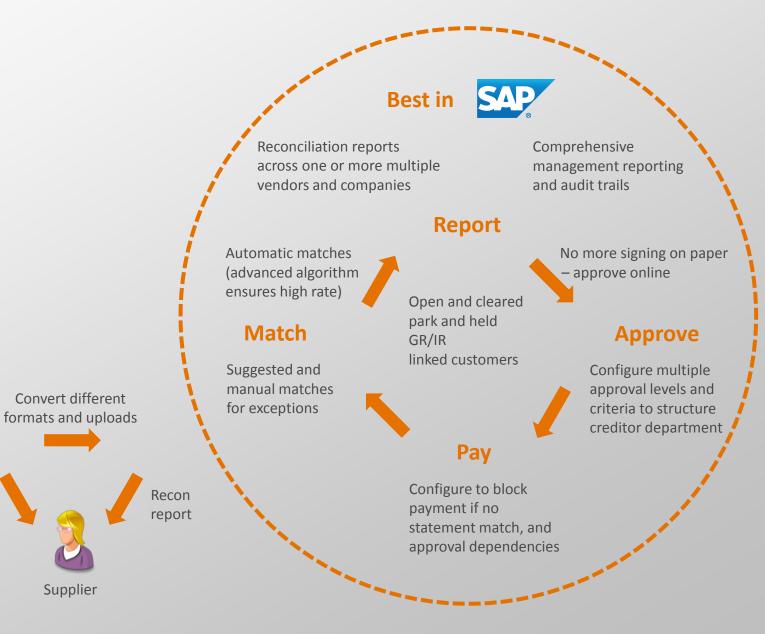


Ocr/ Scanning



Send

statements

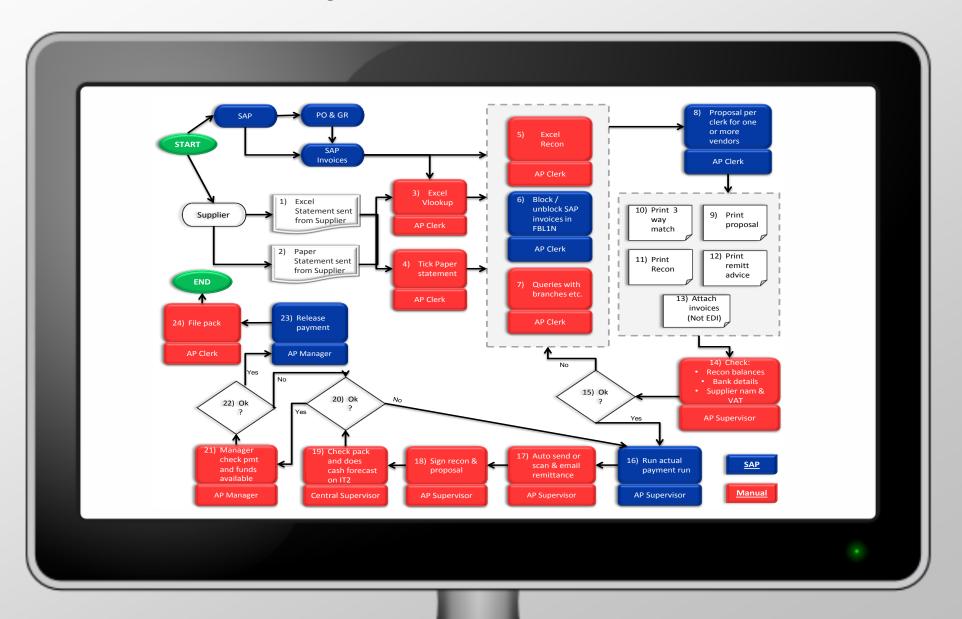




AFGRI vendor recon process – "before"

Manual

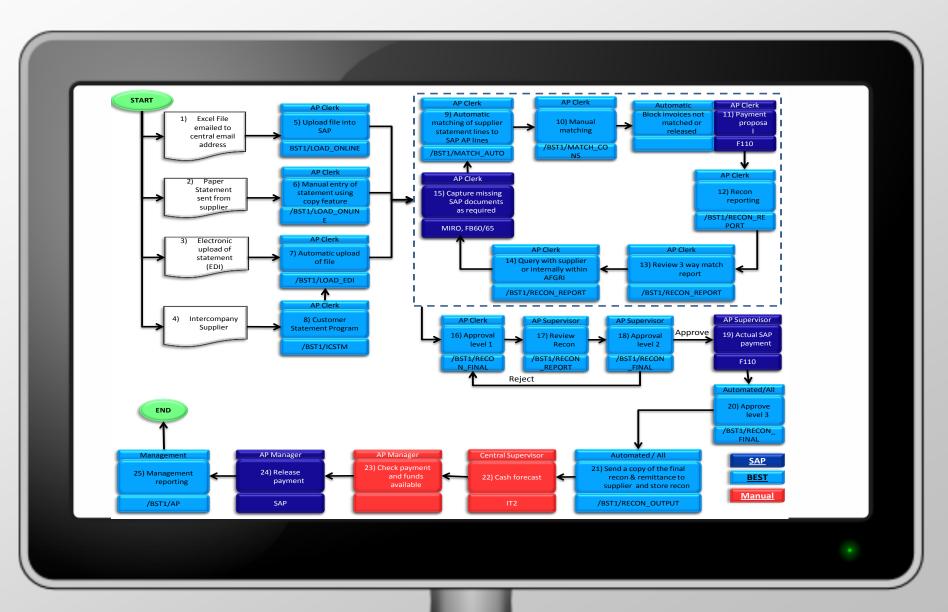
SAP





AFGRI vendor recon process – "after"







AFGRI recon format & categories

Balance As Per Statement	31.03.2014		19,897.28	
Payments Not Credited or Allocated			37,476.76	
Discounts Not Credited or Allocated			1,500.00	
Statement invoices not paid			-48,869.81	
INV Not Yet Processed - Please Sen	nd INV & POD	-34,392.43		
INV Not Yet Processed - Please Send INV		-11,968.47		
INV Not Yet Due As Per Payment Terms		-594.85		
INV Under Query		-1,914.06		
Outstanding Statement Credit Notes			43.09	
Rebates Not Yet Credited			-416.29	
Other Adjustments - Vendor			-6,990.46	
Other Adjustments - AFGRI			-91.44	
Payable Before Discount			2,549.13	
Our payment	dated 31.03.2014		2,549.13-	





Recon & management reporting







40% staff reduction in a year

10% of day spent on recons

ROI on staffing costs in 1 year

Time savings

Statement size	Pre BEST processing time	With BEST processing time
Small – 5 lines	30 minutes	7 minutes
Medium – 50 lines	1 day	20 minutes
Large – 1000 lines	1 week (grocap)	<45 minutes
Very Large – > 10 000 lines	2 – 3 weeks (partrite)	2 – 3 hours



Summary

- Cleaner supplier accounts
- Structured department
- All recons follow the same logic and structure
- Less mundane
- More resolution of issues and exceptions
- Improved supplier communication and relations

Summary

- Operational issues are highlighted
- Reduced personnel costs
- Reduced excessive staff turnover and training costs
- Reduced printing and storage costs
- Positive feedback from suppliers
- Improved management reporting and audit controls

Current world class shared services accounts payable benchmark is 92% of statement

Current world class shared services accounts payable average is 79% of statement

AFGRI performance has moved from 81% to 95% of statement in one year

